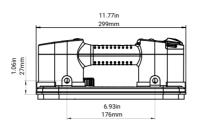
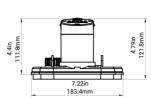
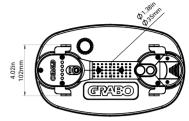
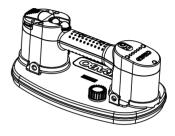
# OEW25

# GRABO® V2 HEAVY LIFTING MADE EASY









## **Specifications:**

Model/SKU	GRABO V2 / GV2-1B-FB-1S
Battery	14.8VDC 2600mAh Li-ion
Rated Power	16W
Charger Input Voltage	100-240VAC 50/60Hz
<b>Battery Charging Time</b>	~2hrs
Non-Stop Running Time (Full Charge)	1.5hrs
Running Cycles (On Full Charge)	900 ON-OFF cycles of 10 seconds
Stand-by Mode (Charge Hold)	30 days
Pump Service Life	100000+ ON-OFF cycles / 800+ hrs continuous
Rated Air Flow	0.7cfm ( 20 L/min )
Maximum Vacuum Rate	11.6Psi ( 0.8 Bar, 80 kPa )
Maximum Lifting Capacity	375Lbs ( 170 kg )
LxWxH	11.77 x 7.22 x 4.79" ( 299 x 184 x 122 mm )
Net Weight (With Battery)	3.3Lbs ( 1.54 kg )
Working Temperature	32°F~140°F (0°~60 °C)
Applicable Surface Type	Peak/valley heights less than 0.1" ( 3mm )

### **Lifting Capacity:**

Material Direction	Glass	Ceramic Tiles	Metal	Plastic	Wood	Rough Slate	Rough Concrete	Dry Wall
Perpendicular	375Lbs (170 kg)	375Lbs (170 kg)	242Lbs (110 kg)	220Lbs (100 kg)	220Lbs (100 kg)	176Lbs (80 kg)	176Lbs (80 kg)	165Lbs (75 kg)
Parallel Hold	265Lbs (120 kg)	265Lbs (120 kg)	242Lbs (110 kg)	220Lbs (100 kg)	143Lbs ( 65 kg)	176Lbs ( 80 kg)	176Lbs (80 kg.)	143Lbs ( 65 kg )

Based on product information at time of publication. Environmental conditions can affect product performance and longevity; consult the product manual on GRABO com or contact a Sales Representative for more information.

NOTICE: Due to the high pressure that is created with the Nemo GRABO® we strongly recommend that you do not attempt to attach the Nemo GRABO® to glass thinner than 6mm thick. Damage can occur to glass that is thinner than 6mm thick.

By Nemo Power Tools www.GRABO.com

### **GRABO** headquarters:

Eastern Commerce Center 6000 S Eastern Ave Unit 9E Las Vegas, Nevada, 89119

Info@GRABO.com

www.GRABO.com

**Main Office:** +1 (844) 430-0510

**Help & Warranty:** +1 (702) 718-2433